### Celebrate

Feelings

Family

Remember

New

Year

Freeze

Winter

Season



# Maths

#### We will:

- Continue to explore the Ten Town family
- Touch count objects saying one number for each object
- Make marks to represent number
- Make quantities of objects to match a
  - Continue to explore patterns and



## Counting

**Footprints** 

**Valentines** 

Love

Care

Investigate



# How to help at home?

- Practise counting all different objects
- Hunt around the house for different numbers that you can see.
- Create ABAB patterns using objects.

# Understanding of world

Share in discussion about different celebrations that families like to celebrate

- Can you find footprints in your garden?
- Can you make ice cubes at home and see how they
- Explore the local woodlands and see if you can find any animals that live there.



# Literacy

#### Reading, We will:

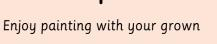
- recall events in stories
- continue to understand the structure of a story
- join in with repeated phrases
- Begin to understand initial sounds

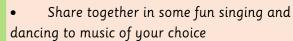
#### Writing, We will:

- Add detail to our drawings.
- Practise our squiggle pre-writing patterns.
- Begin to write letters of our name

### How to help at home?

ups





Share in discussion all about what your family likes to do and what other families like to do.

### Expressive arts and design

- Explore colour mixing
- Explore printing using different tools
- Sharing in singing together with friends and using instruments to

#### create music together

Use shape in paintings to create an intended



# How to help at home?

Practise finger strength



- activities using the funky fingers ideas on the webpage.
- Share a love of reading together with your favourite stories




Sharing together singing rhymes and songs independently

## Handwriting

We will be developing our understanding of how to hold a pencil correctly in a tripod grip making marks

How to hold a pencil



















# Nursery Spring 1


# Knowledge Organiser - Topic - The Big Freeze and Fresh Starts!



Knowleage Organiser - Topic - The big Treeze and Tresh Starts:						
Communication & Language	Personal, Social and Emotional	Physical Development	Literacy	Maths	Understanding the world	Exploring media and materials
Understand a question or instruction that has two parts, such as "Get your coat and wait at the door."     Enjoy listening to longer stories and can remember much of what happens.     Use a wider range of vocabulary     Use longer sentences of four to six words.	Develop their sense of responsibility and membership of a community.  Talk about their feelings using words like 'happy', 'sad', 'angry' or 'worried'.  Increasingly follow rules, understanding why they are important.  Play with one or more other children, extending and elaborating play ideas.	Skip, hop, stand on one leg and hold a pose for a game like musical statues.  Continue to develop their movement, balancing, riding (scooters, trikes and bikes) and ball skills.  Are increasingly able to use and remember sequences and patterns of music that are related to music and rhythm.  Match their developing physical skills to tasks and activities in the setting. For example, they decide whether to crawl, walk or run across a plank, depending on its length and width.  Be increasingly independent in meeting their own care needs, e.g. brushing teeth, using the toilet, washing and drying their hands thoroughly.  Use one-handed tools and equipment, for example, making snips in paper with scissors.  Use a comfortable grip with good control when holding pens and pencils.	Understand a question or instruction that has two parts, such as "Get your coat and wait at the door."      Enjoy listening to longer stories and can remember much of what happens.      Use a wider range of vocabulary      Use longer sentences of four to six words.      recognise words with the same initial sound, such as money and mother      spot and suggest rhymes	• I can say one number for each item in order: 1,2,3,4,5.  • Know that the last number reached when counting a small set of objects tells you how many there are in total ('cardinal principle').  • Link numerals and amounts: for example, showing the right number of objects to match the numeral, up to 5  • Experiment with their own symbols and marks as well as numerals.  • Discuss routes and locations, using words like 'in front of' and 'behind'.  • Talk about and explore 2D using informal and mathematical language: 'sides', 'corners'; 'straight', 'flat', 'round'.  • Extend and create ABAB patterns – stick, leaf, stick, leaf.	Understand the key features of the life cycle of a plant and an animal     Show interest in different occupations.     Explore collections of materials with similar and/or different properties.     Recognise that people have different beliefs and celebrate special times in different ways.	Begin to develop complex stories using small world equipment like animal sets, dolls and dolls houses etc.  Develop their own ideas and then decide which materials to use to express them.  Create closed shapes with continuous lines, and begin to us these shapes to represent objects.  Explore colour and colourmixing.  Respond to what they have heard, expressing their thoughts and feelings.  Play instruments with increasin control to express their feelings and ideas.  Sing the pitch of a tone sung by another person ('pitch match').











- We will talk about our family and time we spend at home.
- We will talk about new beginnings and make a wish for the year ahead.
- We will learn about celebrations that happen in other countries and celebrate along side them!
- We will draw on our own experiences and share them with our friends.





- We will watch how the weather changes during Winter.
- We will make tracks in the snow using different animals and our own feet!
- We will learn how to keep ourselves safe and healthy during Winter.
- We will learn about animals from around the world and animals that live around us.





- Learn key vocabulary for body parts.
  - We will join in with repeated phrases throughout the story of the 'Gingerbread Man'.
- We will begin to label the initial sounds of the characters within the book.
- We will decorate our very own Gingerbread man!
- We will talk about our feelings and what makes us feel loved.
- We will celebrate Valentines Day!